





OUR HISTORY



A CENTURY WITHOUT COMPROMISE

The Franke story began as a small sheet-metal business in Rorschach Switzerland, established by Hermann Franke in 1911. Since then, we've established efficient and economic manufacturing facilities all around the world.

HUMBLE BEGINNINGS

Founded in 1911, Franke was built on a foundation of precision engineering, combined with traditional craftsmanship. Over 100 years later, those principles endure, while a focus on the changing needs and lifestyles of our customers has helped us become the world's largest manufacturer of kitchen sinks.

SWISS PRECISION

Many things have changed in the past century, but what is always the same is our set of values, characterised by respect, trust and openness. The values of innovation, entrepreneurship, quality and stylish design were in the heart of Hermann Franke. This continues as we enter a second century of smart design and stunning beauty.



2 | Franke Home Solutions | 3




CHOOSING YOUR PERFECT SINK

As the kitchen sink is seen as the heart of the kitchen, it's the perfect starting point for creating your dream kitchen. There are however certain functional considerations to take into account and the following information will help to ensure that your ideal sink is the perfect fit for your ideal kitchen.

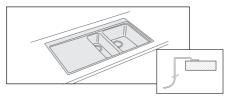
BOWL & DRAINER CONFIGURATION

The type and position of your bowl depends on how you intend to use your sink. If you like room to clean large items like grill pans, a larger single bowl may be best for you, or for a multi-functional purpose, you may prefer the versatility of two separate working bowls.

The drainer location is also an important consideration. For many sinks you will need to choose the specific version you prefer - with drainer on the left or right hand side. Whereas other sinks are reversible which indicates the drainer can be positioned on either side.

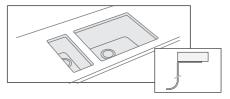


INSTALLATION TYPES



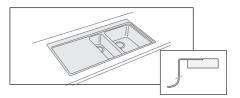
INSET SINKS (IN)

Inset sinks are installed from above into a pre-prepared hole in your worktop. It gives you the widest range of sink shapes, sizes and styles to choose from.



UNDERMOUNT SINKS (UM)

Undermount sinks are installed underneath the work surface and require a solid surface such as granite. They are not compatible with laminate work surfaces.



FLUSHMOUNT SINKS (FM)

Flushmount sinks feature a single thickness edge allowing a slimfit to the benchtop which can also be recessed resulting in a flush fit with the surface.

MATERIAL TYPES



STAINLESS STEEL

Franke stainless steel sinks are made from premium quality chrome nickel steel, which looks stunningly beautiful, is highly resistant to staining, rust and corrosion - plus it won't chip, flake or break.

It's the most popular material – and for good reason: Stainless steel has a timeless quality that sits beautifully in a traditional or contemporary style kitchen, offering stunning good looks and a durability that helps keep it looking at its best for years.



FRAGRANITE

Fragranite is an exceptionally tough material containing 80% quartz and 20% resin to form a unique material with a subtle sheen that is warm to the touch.

Kitchens can be a critical location for spreading bacteria. On unprotected material, bacteria can multiply every 20 minutes making surfaces unhygienic. The integrated Sanitized® hygiene function in Fragranite sinks helps to keep this area clean and provides the sink with lasting protection.

4 | Franke Home Solutions | 5

SINKS



SINKS

RAPID RPX 651 RHD



ANCONA ANX 110-34



UM | 2400799

ANCONA ANX 110-48



UM | 2400800

ANCONA ANX 120

UM | 2029811

BOW PREP CENTRE BWX 220-41/27

IN/FM | 2406002






IN | 2008355

RAPID RPX 621 LHD RAPID RPX 621 RHD



IN | 2008356



IN | 2008357



URBAN CITY UCG 211-100 ON

IN/FM | 2402981

BOW PREP CENTRE BWX 120-41/27



UM | 2406001

BOW BXX 210-36



IN/UM/FM | 2008348

BOW BXX 210-50



IN/UM/FM | 2008350

BOW BXX 210-68



IN/UM/FM | 2008349

URBAN CITY UCG 211-100 PW



IN/FM | 2402982

URBAN CITY UCG 220-78 ON



IN/FM | 2402985

URBAN CITY UCG 220-78 PW



IN/FM | 2402986

URBAN CITY UCG 221 ON



IN/FM | 2402983

BOW BXX 220-36/36



IN/UM/FM | 2008351

BOW BXX 220-42/29 SBL



IN/UM/FM | 2008459

BOW BXX 220-42/29 SBR



IN/UM/FM | 2008460

FRESNO FSG 611-88 ON



URBAN CITY UCG 221 PW



IN/FM | 2402984



IN | 2402881

FRESNO FSG 611-88 CG



IN | 2402882

IMPACT IMG 110-36 ON



UM | 2400789

IMPACT IMG 110-36 PW



UM | 2401416

IMPACT IMG 110-50 ON



UM | 2400790

IMPACT IMG 160 ON

TAPWARE



UM | 2401417

IMPACT IMG 120-35 ON



UM | 2400792

IMPACT IMG 120-35 PW



UM | 2401415

UM | 2400791

IN | 2008354



OLTEN TA9531 - 2003899

Pull-Out | 4 star/7.5 Lpm



Pull-Out | 4 star/7.5 Lpm

IMPACT IMG 110-50 PW







UM | 2401418

RAPID RPX 611-86 LHD



IN | 2008352

RAPID RPX 611-86 RHD



RAPID RPX 651 LHD



6 | Franke Home Solutions Franke Home Solutions | 7

SINK TECHNICAL DIAGRAMS



SINK TECHNICAL DIAGRAMS

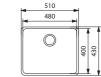






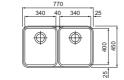
UM | 2400799

ANCONA ANX 110-48



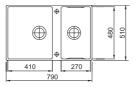
UM | 2400800

ANCONA ANX 120



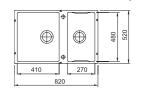
UM | 2029811

BOW PREP CENTRE BWX 220-41/27



IN/FM | 2406002

BOW PREP CENTRE BWX 120-41/27



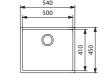
UM | 2406001

BOW BXX 210-36



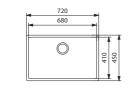
IN/UM/FM | 2008348

BOW BXX 210-50



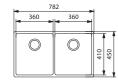
IN/UM/FM | 2008350

BOW BXX 210-68



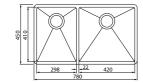
IN/UM/FM | 2008349

BOW BXX 220-36/36

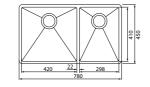


IN/UM/FM | 2008351

BOW BXX 220-42/29 SBL

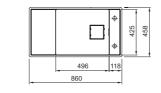


IN/UM/FM | 2008459



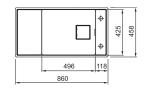
IN/UM/FM | 2008460

BOW BXX 220-42/29 SBR FRESNO FSG 611-88 ON



IN | 2402881

FRESNO FSG 611-88 CG



IN | 2402882

IMPACT IMG 110-36 ON



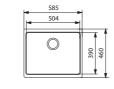
UM | 2400789

IMPACT IMG 110-36 PW



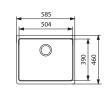
UM | 2401416

IMPACT IMG 110-50 ON



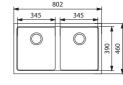
UM | 2400790

IMPACT IMG 110-50 PW



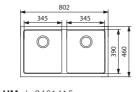
UM | 2401417

IMPACT IMG 120-35 ON



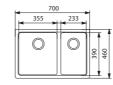
UM | 2400792

IMPACT IMG 120-35 PW



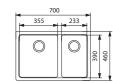
UM | 2401415

IMPACT IMG 160 ON



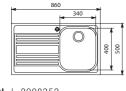
UM | 2400791

IMPACT IMG 160 PW



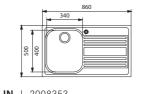
UM | 2401418

RAPID RPX 611-86 LHD



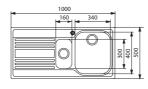
IN | 2008352

RAPID RPX 611-86 RHD



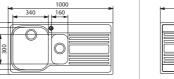
IN | 2008353

RAPID RPX 651 LHD

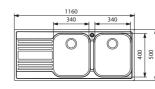


IN | 2008354

RAPID RPX 621 LHD

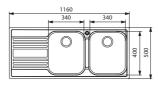


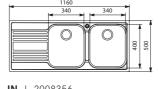
IN | 2008355



URBAN CITY UCG 211-100 PW

RAPID RPX 651 RHD





IN | 2008356



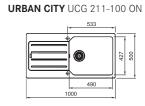


IN/FM | 2402985

IN | 2008357 URBAN CITY UCG 220-78 PW

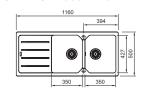
RAPID RPX 621 RHD

IN/FM | 2402986



IN/FM | 2402981

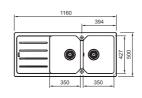
URBAN CITY UCG 221 ON



IN/FM | 2402983

URBAN CITY UCG 221 PW

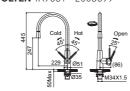
IN/FM | 2402982



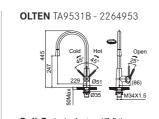
IN/FM | 2402984

TAPWARE TECHNICAL DIAGRAMS

OLTEN TA9531 - 2003899



Pull-Out | 4 star/7.5 Lpm



Pull-Out | 4 star/7.5 Lpm



50 YEAR WARRANTY* Stainless Steel Sinks

50 YEAR WARRANTY*

Fragranite Sinks

15 YEAR WARRANTY*

Kitchen Mixers



P.O Box 53171 Airport Oaks Auckland 2150 New Zealand

Phone: 09 964 0400 **Fax:** 09 964 0401

Email: HS-Info.NZ@franke.com

Printed August 2021

BROCHURE V1







www.linkedin.com/company/prkitchens